Office-Based Primary Care: Safety for your patients, your staff, and yourself.

COVID19

Dr. Brenda Hardie MD, CCFP, FCFP, Faculty Development, Dept of Family Practice, UBC Jacqueline Holmes Mgr Prevention Field Services, WorkSafeBC Dr. Olivia Sampson MD, CCFP, MPH, RCPSC Mgr Clinical Services, WorkSafeBC Andrea Friesen Research & Evaluation Analyst in the Assessment Dept., WorkSafeBC

May 14, 2020



DISCLOSURES

Questions? Go to: slido.com Code: May-14-Webinar

Dr. Brenda Hardie

Other Relationships – I provide consulting services on an education committee for WorkSafeBC. I am a member of the board of directors of BCCFP and the Vancouver Division of Family Practice. I work as the Director of Faculty Development for UBC Family Practice Residency program. I will declare these relationships, and do not believe they are a conflict of interest for this webinar.

Ms. Jacqueline Holmes

Nothing to disclose

Dr. Olivia Sampson

Other relationships: I am a salaried employee of WorkSafeBC. In planning the material and education session, I used evidence-based medicine and evidence based provincial and national public health guidance documents, and reviewed evidence based literature/epidemiology.



UBC CPD Medicine CONTINUING PROFESSIONAL DEVELOPMENT

Learning Objectives

- 1. Identify how health care professionals can obtain workplace coverage for themselves.
- 2. Identify ways in which WorkSafeBC can support community care.
- Identify and review office based strategies to preventing or limiting transmission of COVID 19; keeping yourself, staff and patients safe.
- Describe an approach to addressing COVID-related workplace concerns of patients, and identify the resources relevant to safety in their workplace available from WorkSafeBC and the BC Centre for Disease Control

Coverage for Physicians in Primary Care

Four terms to understand

Worker – coverage Employer - registration

• Worker:

- Under the Workers Compensation Act of BC
- You are automatically covered in the case of work-caused injury or disease
- Wage loss/disability payments, health care costs
 - Wage loss payments start on the first full day of work lost
 - The current maximum wage rate for 2020 is \$87,100.00

• **Employer/Industry** (fund the system; protected from lawsuit)

- Under the Workers Compensation Act of BC
- Physicians may be either required or eligible to register with WorkSafeBC (and pay premiums based on payroll)
- E.g., Your incorporation is required to register as an employer, and you (a worker of your incorporation) would be covered

94% BC employed population is covered by WorkSafeBC What about BC physicians?

- For physicians, it is not always obvious if you are automatically covered as a worker in case of occupational injury/disease
 - You may be covered by your business: it depends on the type of business you operate
 - There are many models (incorporation, service contract, partnership, individual proprietor)
 - Or whether you even operate a business at all
 - You may be on salary receiving a T4 slip for your work and are already covered
- However, if you are not already automatically covered as a worker, there is a way to get coverage

How do I know if I am covered as a worker? There are many possibilities

- For any work that is salaried, where you receive a T4, that portion of your work means you are covered ... you are considered a worker
 - (and you are not allowed to register as an employer)
- For **incorporated physicians**, you must register as an employer are considered a worker of your incorporation and are also covered
 - Your incorporation is the employer and is required to register as such
 - Rare exceptions
- For those considered **independent operators**, you are not covered unless you purchase personal option protection (POP)
 - WorkSafeBC will prioritize your application for personal option protection if you are not otherwise covered

To find out how to get coverage as worker And if you are required to register as an employer

WorkSafeBC's Employer Service Centre can help:

- All physicians should complete a Form (<u>https://www.worksafebc.com/en/insurance/need-</u> coverage/optional-coverage/personal-optional-protection), or
- Phone 1.888.922.2768

Note: WorkSafeBC is prioritizing the medical professionals applications due to COVID-19; however, the general practice is that the applications are handled based on date received.

Note: The employer Service Centre does not adjudicate status over the phone

Reset

SUBMIT

1801

Application	for	Personal	Optional	Protection
reppinedition		. 01 90 Hai	optional	

	summary of terms and cor	nditions or	the reve	se of this applica	ation		SafeBC us BC account			
illy. Each j	partner requesting coverage	ge must su	bmit a sej	parate application	n.	Hor Koule	De account	- Hamber		
I have included my completed Employer's Registration form with this application.										
Legal name	of business (name of proprietomhip or part	tnership)								
Business/tra	de name (# applicable)									
Business ma	alling address			City		Provi	nce	Postal co	de	
Business ph	one number (Indude area code)	Email address								
Have you ev	er had an account with WorkSafe	BC (Workers'	Compensatio	n Board of B.C.)?	If	ves, what	is the accor	unt number	?	
What type of	f business(es) does your firm prim	narily operate	?		w	at percen	tage of rev	enue does	your	
(e.g., restaurant Business 1	, restaurant, courier services, house framing)					firm generate from each business? Business 1				
Business 2					Bu	siness 2			9	
									9	
Applicant's I	irst name	Middle na	me		Last name					
Are you the	proprietor or Date.	of birth (www-r	nm-dd) (required)	Phone number (Indus	e area code)	Alternate	phone num	ber		
Home addre	55		City			Province	Postal	code		
Enter the c	overage amount you wish to p	purchase. T	he amount	you select should	reflect yo	ur month	ily earning	qs.		
Requested r	nonthly coverage: (for 2020, the n	ninimum is \$2	2,200.00 and	the maximum is \$7,2	58.00).					
	y be reduced if you receive a pens of your claim.	ion or any ot	her form of e	arnings throughout	\$			Enter your	r initiele	
If you requi	est more than \$5,000.00, you hav	e the following	ng two option	ns:						
Option A	Provide your most recent Notic self-employed net income: • T2125 Statement of Business					your app	lication to o	demonstrat	e you	
Option B	Have a chartered professional a				ir lax rorm					
I hereby cer	tify that the applicant's personal n		fore tax for t	he previous year was						
Accountant'	S name (please print)		1	Designation	Busir	ess phone	e number ()	nclude area cod	•)	
Accountant?	s signature	Business a	ddress		City		Prov	vince Post	al cod	
If you want	your coverage to begin on a specific	future date, e	enter that dat	e If you want to canc	el your cov	erage on a	specific dat	te, enter tha	at dat	
Date (yyyy-m	n-dd)			Date (yyyy-mm-dd)						
If you are a	ry Spousal Coverage a proprietor and are applying f form 18E7) available online at			pouse, please com	plete the	Applicat	ion for Vo	luntary S	pou	
Please sign	your application. If accepted, VorkSafeBC. You will be notifi	, your cover	rage will re	main in effect for a via correspondence	minimun 2.	n of one	month or	until cano	:elle	
of another; the Workers Further, I co	plicant or the agent of the applican is a proprietor or partner in an ind compensation Act; and has read infirm that the information provide g information or to omit relevant i	or otherwise of is complete	siness; is see fully underst and accurat	king personal coverag ands the content, req e; and I understand t	e; is agree uirements,	ing to ass and decla	ume obligat ration of th	tions under is application	on.	
	-									
	ature of applicant or authorized re	presentative	Relationshi	p to applicant		Date o	www.mm.dd)		K	
		presentative	Relationshi	p to applicant		Date o	yoy.mm.dd)		K	
	afeBC use only	presentative	Relationshi	Date received (yyy-me	-40	Date (2004-mm-d4)			

8

Where a physician is an Employer

There are occupational health and safety obligations to those that work for you

Employers need to develop a plan that reduces the risk of exposure. Eg to COVID-19

That plan will address how:

- Your workplace is organized and arranged
- Some specific activities are carried out
- You clean and sanitize
- Changes and precautions will be communicated to everyone at the workplace
- <u>https://www.worksafebc.com/en/about-us/covid-19-updates/covid-19-</u> <u>returning-safe-operation</u>

WorkSafeBC Prevention

WorkSafeBC - who we are

- Statutory agency mandated by the BC government
- Accountable to the BC government, employers, and workers in BC to regulate/oversee health and safety
- Includes claims, prevention, assessment (different from the rest of Canada)
- Write and enforce the Workers' Compensation Act and the Occupational Health and Safety Regulation

3 Lines of Business at WorkSafeBC

Prevention

- Occupational health and safety regulator and inspectorate
- Education & Consultation
- 500,000+ workplaces
- ~ 40,000 inspections/yr

Insurance

- Sole insurer of workers' compensation in British Columbia
- Employer funded
- 225,000+ registered employers
- ~ 2.2 million workers covered

Claims

- Income replacement benefits
- Clinical, return to work, and emotional support
- Long term pensions
- Exempt from the Canada
 Health Act

Prevention - Who we are



- Prevention Services inspectorate
- Consultation and Education Services (CES) - outreach
- Fatal and Serious Injury Investigations (FSI)
- Strategic Engagements

Prevention - what we do

We help make workplaces healthy and safe through:

- Enforcement and consultation
- Education and outreach
- Investigating incidents

Application of the Workers Compensation Act, Occupational Health and Safety Regulation, and related Policy and Guideline.



High-Risk Strategies

Construction



- Falls from elevation
- Health and safety responsibilities
- Tools, equipment, and process

Manufacturin



- Combustion and explosion risks
- Employer self evaluation
- Sawmill CD
- Slips, trips, falls

Forestry



- Tree falling
- Log transport
- Cable yarding
- Silviculture
- Mechanized harvesting
- Phase congestion

Health Care



- Violence
- Musculoskeletal injuries
- Employer internal responsibility systems

Industry Initiatives

Asbestos – Residential and Commercial Lead, silica sensitizer, solar, and welding fumes Confined space

Crane

Film and production

Marine

Oil and gas

Process safety

Agriculture

Bullying, harassment and discrimination

Program and committee evaluation (PACE) Serious injury prevention initiative (SIPI) Sustained Compliance Small Business

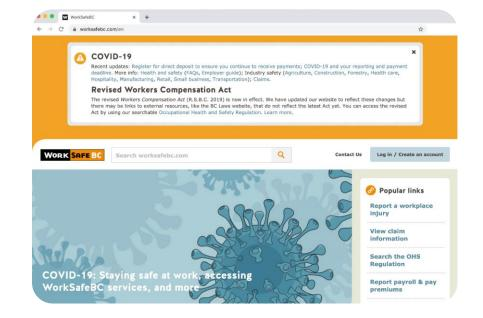
Psychological Safety





Accessing WorkSafeBC services

- WorkSafeBC has been deemed an essential service.
- Check <u>worksafebc.com</u> for regular updates and announcements.
- We are committed to continuing to provide core services for workers and employers around the province, which includes helping employers prevent workplace injury, illness, and disease.



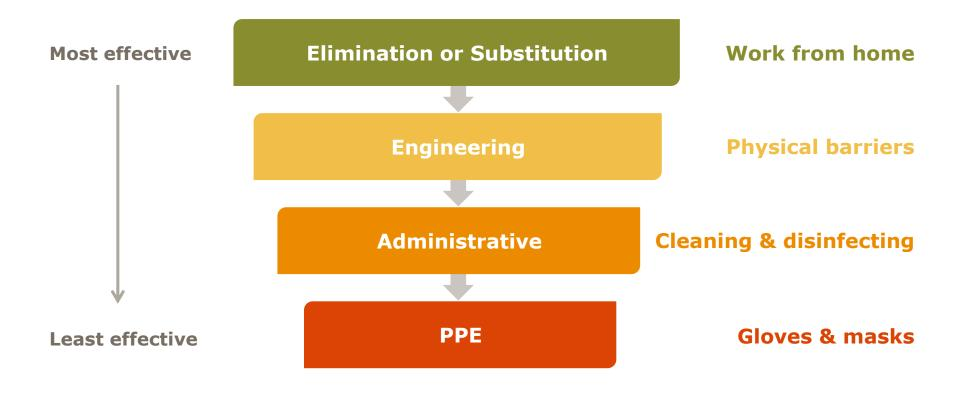
WorkSafeBCs role – COVID19 and returning to safe operation

On May 6, 2020, the provincial government outlined its plan to restart B.C. safely. Employers preparing to resume operations must develop plans* to reopen safely, which includes assessing the risk of COVID-19 transmission in their workplace, and developing measures to reduce these risks.

How WorkSafeBC is partnering in B.C.'s Restart Plan – Phased approach

- Engaging workers, employers, industry, and other stakeholders to help them understand the health and safety measures they need to have in place
- General guidance to employers on returning to safe operation now on worksafebc.com
- Specific resources to be developed for industries as they prepare to reopen
- Collaboration with respective Colleges.
- Guidance will be available shortly. * WorkSafeBC will not review or approve the plans of individual employers, but during a WorkSafeBC inspection we will ask employers about the steps they have taken to protect their workers.

Reduce risk with the hierarchy of controls



WorkSafeBC's prevention efforts – COVID-19

Prevention field officers and occupational health and safety consultants are still performing **inspections**, education, and consultations.

Online resources:

- <u>General health and safety information</u> for all workers and employers
- Preventing exposure to COVID-19 in the workplace: A guide for employers
- FAQs
- <u>Industry information pages</u>
- <u>Announcements and updates</u>
- <u>E-newsletter</u> and social media

Prevention Information Line:

- Workers and employers can speak to a prevention officer to get answers to questions.
- If required, a prevention officer will be assigned to assess the health and safety risk at your workplace.
- Call 604.276.3100 in the Lower Mainland or 1.888.621.SAFE toll-free within B.C.

Claims: Info for workers and employers – COVID-19

WorkSafeBC continues to support injured and ill workers and their employers during the pandemic.

Existing claims

- Payments continue.
- Submit expenses and manage claims through the <u>Online Services Portal</u>.
- Service continues, including updates, treatment plans, and return-to-work procedures.

New claims

- Tell your employer, seek first aid/medical attention, and report to WorkSafeBC. This includes workrelated illness cases of COVID-19.
- Continue to report using phone, online, fax, or mail.
- Services to register, adjudicate, and make payments will continue.
- If you disagree with a decision, you can request a review from the **Review Division**.

For more info, see the <u>COVID-19 Claims FAQs</u> on worksafebc.com, call the **Claims Call Centre** at 1.888.967.5377, or use the <u>Email us</u> form on worksafebc.com.

Mental Health: Helping you & your workers cope – COVID-19

Psychological health is of equal importance to physical health.

How you can help:

- Support the mental well-being of workers by helping them manage stress, anxiety and uncertainty created by the COVID-19 outbreak.
- Leverage existing resources
 - <u>Managing COVID-19 Stress</u>, Anxiety and Depression (Ministry of Mental Health and Addictions)
 - <u>Mental Health and Psychosocial Considerations During COVID-19 Outbreak</u> (World Health Organization)
 - <u>Coronavirus: Managing Stress and Anxiety</u> (Canadian Mental Health Association)
 - <u>Mental Health and COVID-19</u> (Conference Board of Canada)
 - <u>Taking Care of Your Mental Health (COVID-19)</u> (Public Health Agency of Canada)

COVID-19: Staff, Self and Office Safety – Infection Control & Prevention

COVID-19 - Mode of transmission

Contact/Droplet

Fomites

COVID-19 transmission

- Contact and Droplet Precautions -
- 1. COVID-19 is transmitted via liquid droplets when a person coughs or sneezes.
- Virus in these droplets can enter through the eyes, nose or mouth at close contact (less than 2 m) with the person who coughed or sneezed.
- Virus can also be transmitted from touching eyes, mouth or nose with unwashed hands after touching something with the virus on it.

http://www.bccdc.ca/Health-Info-

Site/Documents/Environmental Service Providers Health Care.pdf

http://www.bccdc.ca/health-professionals/clinical-resources/covid-19-care/clinical-care

PPE – primary care (current guidance)

Assess the risk and remember hand hygiene

- Direct Patient Care (< 2m)
 - Procedure mask
 - Gloves
 - Face shield/eye protection
 - +/- Gown (patient with COVID-like symptoms)
- Aerosol-Generating Medical Procedure
 - N-95 respirator
 - Gloves
 - Face shield/eye protection
 - Gown

Primary Care http://www.bccdc.ca/health-professionals/clinicalresources/covid-19-care/clinical-care/primary-care New today: http://www.bccdc.ca/health-professionals/clinicalresources/covid-19-care/new-today

Exposure Control Plan in Primary Care – developing your written plan

- 1. Assess the risk at your workplace
- 2. Implement measures to reduce the risk
 - 1. Cleaning and hygiene
 - 2. Maintaining physical distance
 - Where physical distance cannot be maintained PPE, barriers etc
- 3. Develop Policies
- 4. Develop communication plans and training
- 5. Monitor your workplace and update your plans as needed
- 6. Assess and address risks from resuming operations

https://www.worksafebc.com/en/about-us/covid-19-updates/covid-19returning-safe-operation

http://www.bccdc.ca/health-professionals/clinical-resources/covid-19care/new-today


One clinic's approach to staying safe



What is working for us?

- Know the standard. BCCDC, WorkSafeBC, CPSBC
- Recheck back often
- Learn from peers
- Make small manageable changes with your whole team
- See what happens, then make the next change
- Educate staff and check in frequently
- Communicate often

Reduce risk with the hierarchy of controls



Elimination

- Working from home or working from an exam room
- Each doc/nurse has an assigned day for in-person visits
- Reduce in-person visits <u>Essential Services in Primary Care</u>



March 2020

WHAT ARE ESSENTIAL SERVICES IN PRIMARY CARE?

<u>On March 23, the Provincial Health Officer directed that</u> "All non-essential and elective services involving direct physical contact with patients should be reduced to minimal levels, subject to allowable exceptions, until further notice." Physicians are in the best position to determine what is essential in their specific health practice and with their patients.

We have excerpted the following examples of primary care needs that can or cannot be deferred from <u>BC's</u> <u>Pandemic Influenza Response Plan (2012)</u>. We recommend reading the document for full information.

	DESCRIPTION	EXAMPLES
PRIORITY A	Patients who have urgent needs and require services / treatment and would otherwise have to go to hospital for care. Essential preventive services.	 Acute exacerbation of chronic illness that doesn't require hospitalization Complications of pregnancy Certain acute infections, such as otitis, UTI, cellulitis, STIs, acute diarrhea with blood Acute major illness/injury (including fractures or potential fractures or dislocations) Acute minor injuries (e.g. lacerations that require more than taping)

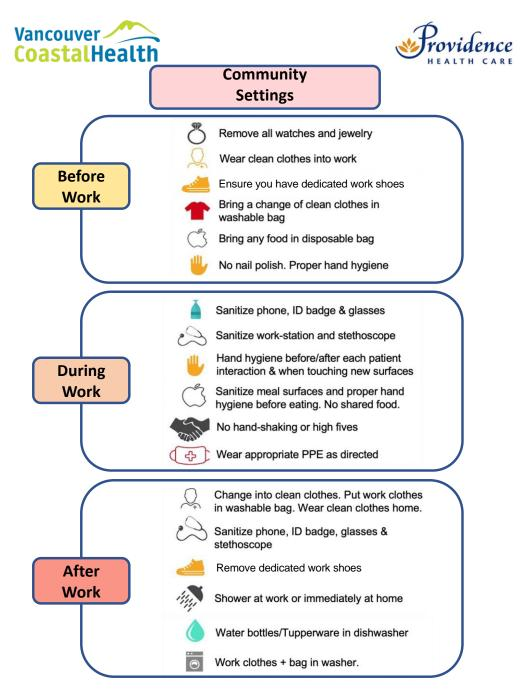
Engineering & Tools

- No waiting room chairs
- No books, pamphlets, toys, magazines, fabric chairs
- Staff safety floor markings, chairs in front of reception, (plexiglass on its way)
- Larger bins for PPE doffing in exam room
- Extra cleaning supplies
- Extra wall sanitizers at entrance
- Added virtual platform to EMR
- Added efax to EMR
- Zoom account for clinic meetings
- Mailchimp and website for mass emails and info to patients
- WhatsApp group for staff communications

Administrative

- Booking only phone/virtual allowed
- In-person only booked by MD/RN; screen for Covid risk and flag if needed
- Do all history virtually before arrival for exam/procedure/immunization
- Screen upon arrival once again by MOA by phone (or in person)
- No extra people if possible; one parent with children.
- Screen those accompanying patients as well
- Cohort patients to reduce # providers in the clinic per day, and not mixing possible COVID with other patients
- One doctor assigned to DOD on the same day as their in-person visits
- Staff training re linens, waste, room cleaning between patients, other area cleaning twice daily, eye protection cleaning





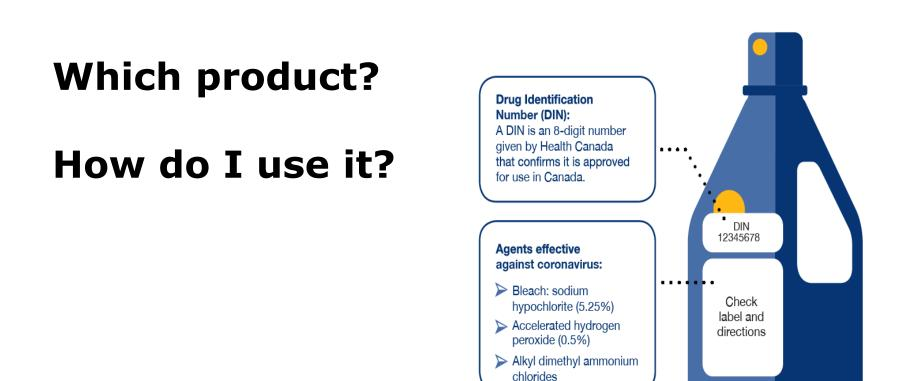
For more information go to http://ipac.vch.ca/

Frequency of cleaning

Suggested cleaning and disinfecting frequencies for clinic settings:

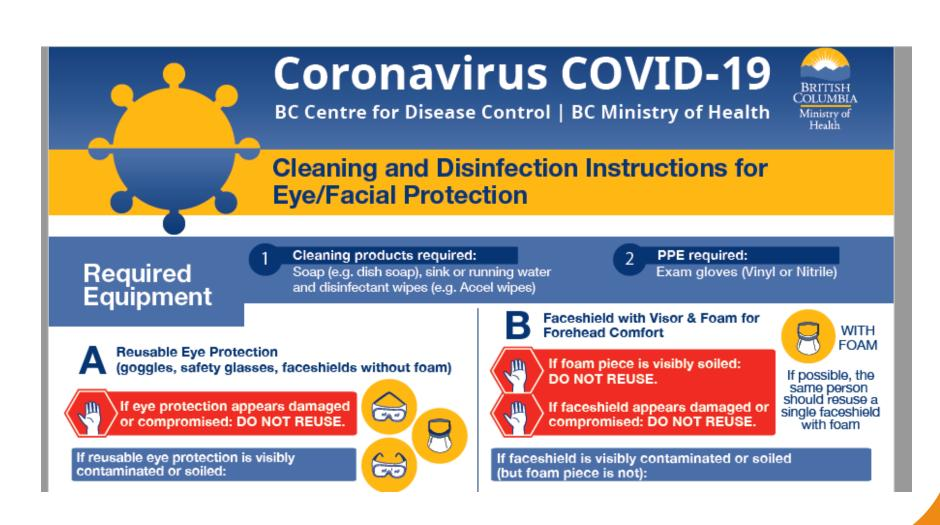
Ţ	ype of surface	Frequency
E	Shared equipment Examples: stethoscopes, blood pressure cuffs, otoscopes, baby scales, table and exam beds	IN BETWEEN PATIENTS
E S'	Frequently-touched surfaces Examples: medical equipment, door knobs, light witches, telephones, keyboards, mice, pens, charts, cell phones, toys, bathrooms	AT LEAST TWICE A DAY
	General cleaning of procedure / exam rooms Examples: chairs, tables, floors	AT LEAST TWICE A DAY

For electronic equipment please comply with manufacturer's instructions to not void the warrantee.




https://www.worksafebc.com/en/health-safety/hazardsexposures/whmis

Cleaning PPE



Communication



- Use existing expertise
- Keep info on current practices in one place
- Remove outdated info
- Regular feedback loops
- Consider PSP
- Keep it social

Slido Poll – which of these actions would help you the most?

- 1. Know the standard and check them often
- 2. Learn from peers
- 3. Make small cycles of change
- 4. Educate and communicate regularly

COVID-19: Workers in Your Practice and Safety in the Workplace

Resolving concerns about unsafe work

- Workers have the right to refuse work if they believe it presents an undue hazard.
- An undue hazard is an "unwarranted, inappropriate, excessive, or disproportionate" risk, above and beyond the potential exposure a general member of the public would face through regular, day-to-day activity.
- If the matter is not resolved, the worker and the supervisor or employer must <u>contact WorkSafeBC</u>. Once that occurs, a prevention officer will consult with workplace parties to determine whether there is an undue hazard and issue orders if necessary

For more information, see Occupational Health and Safety <u>Guideline G3.12</u>.

Consult WorkSafeBC

× COVID-19 Recent updates: Register for direct deposit to ensure you continue to receive payments; COVID-19 and your reporting and payment deadline. More info: Health and safety (FAQs, Employer quide); Industry safety (Agriculture, Construction, Forestry, Health care, Hospitality, Manufacturing, Municipalities, Retail, Small business, Transportation); Claims. Returning to safe operation The B.C. government has announced a phased approach for reopening B.C. businesses. We are partnering in the initiative by developing specific resources for industries as they prepare to reopen. Learn more by viewing our general guide on COVID-19 and returning to safe operation and answers to frequently asked questions. WORK SAFE BC Contact Us Log in / Create an account Forms & Resources Law & Policy About Us Q Claims Search worksafebc.com Health & Safety Insurance I Am a...

Home > About us > COVID-19 information and resources > Returning to safe operation

COVID-19 information and resources	COVID-19 and returning to safe operation WorkSafeBC recognizes the importance of worker safety as businesses look to resume operations following COVID-19 related work stoppages or interruptions. The following materials provide employers with information and resources to assist them in ensuring the risk of exposure to the				
Health and safety					
Industry information	virus that causes COVID-19 is minimized at their workplace.				
Returning to safe vertice vert	 Employers need to develop a plan that reduces the risk of exposure. That plan will address how: Your workplace is organized and arranged Some specific activities are carried out You clean and sanitize 				
Returning to safe operation FAQs					
Claims •	Changes and precautions will be communicated to everyone at the workplace				

https://www.worksafebc.com/en/about-us/covid-19-updates/covid-19-returning-safe-operation

Protecting mental health

- Workers in the workplace may also be affected by the anxiety and uncertainty created by the COVID-19 outbreak.
- Resources that can assist with maintaining mental health in the workplace during this time: available on WorkSafeBC site.
- <u>https://www.worksafebc.com/en/about-us/covid-19-</u> <u>updates/covid-19-returning-safe-operation</u>

Can you now:

- 1. Describe health care professionals as workers and/or employers under the Act; and know how to be sure you are covered?
- 2. Identify ways in which WorkSafeBC can support community care?
- Identify and review office based strategies to preventing or limiting transmission of COVID 19; keeping yourself, staff and patients safe?
- 4. Describe an approach to addressing COVID-related workplace concerns of patients, and identify the resources relevant to safety in their workplace available from WorkSafeBC and the BC Centre for Disease Control?

Slido Poll results

Links and resources

- 1. Primary Care <u>http://www.bccdc.ca/health-professionals/clinical-</u> resources/covid-19-care/clinical-care/primary-care
- 2. Primary Care and PPE http://www.bccdc.ca/health-professionals/clinical-resources/covid-19-care/infection-control/personal-protective-equipment
- 3. Cleaning & Disinfecting Eye and Facial Protection <u>http://www.bccdc.ca/Health-Professionals-</u> <u>Site/Documents/COVID19_EyeFacialProtectionDisinfection.pdf</u>
- **4. Office Cleaning**: <u>http://www.bccdc.ca/Health-Info-</u> Site/Documents/Environmental Service Providers Health Care.pdf
- 5. PPE Framework: https://www2.gov.bc.ca/assets/gov/health/about-bc-s-health-care-system/office-of-the-provincial-health-officer/covid-19/ppe allocation framework march 25 2020.pdf

6. PHO Orders and Guidance:

https://www2.gov.bc.ca/gov/content/health/about-bc-s-health-caresystem/office-of-the-provincial-health-officer/current-health-topics/covid-19-novel-coronavirus

7. Physician Office, Cleaning: http://www.bccdc.ca/Health-Professionals-Site/Documents/COVID-19_MOH_BCCDC_EnvironmentalCleaning.pdf

Links and resources

8. May 8 Interim Guidance: Public Health Management of cases and contacts associated with novel coronavirus (COVID-19) in the community <u>http://www.bccdc.ca/resource-</u> gallery/Documents/Guidelines%20and%20Forms/Guidelines%20and%20Manuals/Epi

d/CD%20Manual/Chapter%201%20-%20CDC/2019-nCoV-Interim_Guidelines.pdf

9. Exposures and Return to Work For Health Care Workers: <u>http://www.bccdc.ca/health-professionals/clinical-resources/covid-19-care/testing-and-case-management-for-healthcare-workers</u>

10. Recommendations for Risk Assessment and Management of HCW:

http://www.bccdc.ca/Health-Professionals-Site/Documents/COVID19_HCW_RecommendationsRiskAssessmentExposures.pdf

11. Exposure Control: sections 6.34 and 5.54 of the OHS Regulation

- Section 6.34 Biological Agents, Exposure Control Plan: <u>https://www.worksafebc.com/en/law-policy/occupational-health-safety/searchable-ohs-regulation/ohs-regulation/part-06-substance-specific-requirements#SectionNumber:6.34</u>
- Section 5.54(2) Controlling Exposure, Exposure Control Plan <u>https://www.worksafebc.com/en/law-policy/occupational-health-safety/searchable-ohs-</u> <u>regulation/ohs-regulation/part-05-chemical-and-biological-substances#SectionNumber:5.54</u>

Links and resources

- 12. Hard-surface disinfectants and hand sanitizers (COVID-19): List of disinfectants for use against COVID-19 https://www.canada.ca/en/health-canada/services/drugs-healthproducts/disinfectants/covid-19/list.html
- **13. WorkSafeBC What Employers Should Do:** <u>https://www.worksafebc.com/en/about-us/covid-19-updates/health-and-safety/what-employers-should-do</u>
- 14. WorkSafeBC COVID and Health Care https://www.worksafebc.com/en/about-us/covid-19-updates/covid-19-industry-information/health-care
- **15. Health Care Provider Support** <u>http://www.bccdc.ca/health-professionals/clinical-</u> resources/covid-19-care/health-care-provider-support
- 16. <u>Community Care FAQ (VCH) http://ipac.vch.ca/Documents/COVID-</u> <u>19/Community%20Toolkit/Community%20IPAC%20Tools-%20FAQs%20-%20April%203%20-</u> <u>%20PP%20JW%20Edits.pdf</u>
- **17. PHO Orders, Notices, Guidance** <u>https://www2.gov.bc.ca/gov/content/health/about-bc-s-health-</u> <u>care-system/office-of-the-provincial-health-officer/current-health-topics/covid-19-novel-coronavirus</u>
- 18. BC COVID-19 Go-Forward Management Strategy

https://www2.gov.bc.ca/assets/gov/health/about-bc-s-health-care-system/office-of-the-provincial-health-officer/covid-19/bc_covid-19_go-forward_management_strategy_web.pdf

Questions

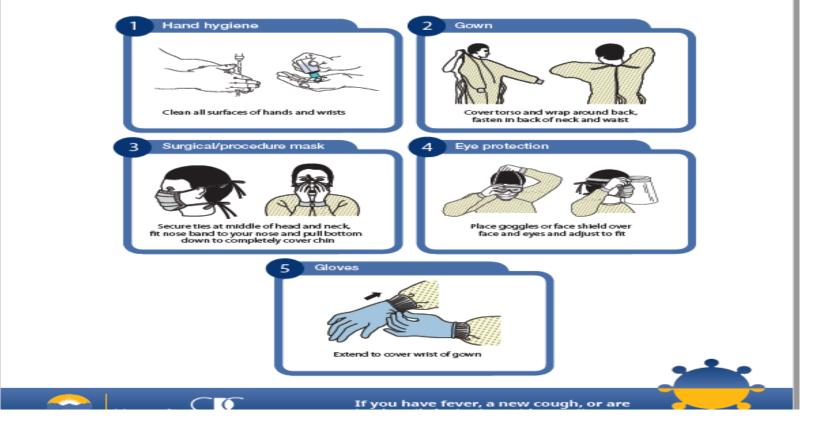
Extra slides if needed

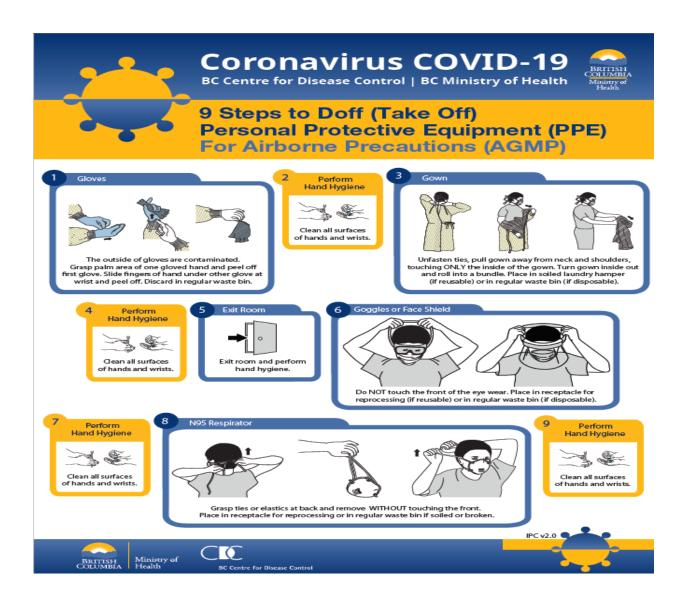
Coronavirus COVID-19 🚅



BC Centre for Disease Control | BC Ministry of Health

The 5 steps to Don (put on) Personal protective equipment (PPE)





PPE RECOMMENDATIONS FOR HEALTHCARE PERSONNEL PARTICIPATING IN PATIENT CARE - COMMUNITY

PPE Recommendations for Ambulatory Settings						
Location	Patient COVID-19 Status	Activity	Type of PPE Recommended	Comments		
Waiting Rooms, Consultation and Treatment Rooms	Exam or assessment of clients without symptoms AND low- risk of COVID-19 infection	Providing direct care	Procedure Mask Eye Protection Gloves	The same Mask and Eye Protection should be used between patient rooms and Common Clinical Spaces. Use of additional PPE should be as per standard non-COVID- 19 Infection Control Routine Practices/Additional Precautions Gloves should be changed between patients and doffed when leaving the patient care area		
	Exam or assessment of clients with symptoms/high-risk of COVID-19 infection or with pending/positive COVID-19 test	Providing direct care	Procedure Mask Eye Protection Gown Gloves	Droplet/Contact Precautions The same Mask and Eye Protection should be used between patient rooms and in the Shared and Common Clinical Spaces. Gowns and gloves should be doffed upon leaving patient care area		
		Aerosol-Generating Medical Procedures (AGMP)	N95 Respirator or equivalent (Re-usable or disposable) Eye Protection Gown Gloves	Airborne + Droplet/Contact Precautions The same Respirator and Eye Protection should be used between patient rooms and Common Clinical Spaces. Gowns and gloves should be doffed upon leaving patient room		
Common Clinical Spaces (eg. Reception, supply rooms, utility rooms)		Any activity <u>2 or more meters</u> <u>away</u> from clients	No PPE Required Procedure Mask and Eye Protection permitted	The same Mask and Eye Protection should be used between patient rooms and in Common Clinical Spaces to conserve PPE Mask and Eye Protection can be removed if no further patient care is anticipated before a break, meal, or end of shift. Staff that do not go within 2 meters of patients are not required to wear PPE (eg. Pharmacy and inventory staff) Gloves and Gowns should not be worn in these spaces.		



18

PPE RECOMMENDATIONS FOR HEALTHCARE PERSONNEL PARTICIPATING IN PATIENT CARE - COMMUNITY

	Sipping Tool				
Location	Patient COVID-19 Status	Activity	Type of PPE Recommended	Comments	Select the snip mode using the N
<u>Non-public</u> spaces (eg. Break rooms Administrative areas)		Any activity <u>2 or more meters</u> <u>away</u> from clients	No PPE required	Please doff PPE and perform hand these areas	hygiene before entering Snipping Tool is me
<u>Ambulatory Settings Include</u> • Ambulatory Care Outpatient Clinic • Primary Care Environments					
Environments		•	MHSU Environmen	ts	

http://ipac.vch.ca/Documents/COVID-19/Dress%20Codes%20and%20PPE/PPE_Recommendations_%28Community%29.pdf